## **Architectural Exterior Range**

Installation instructions for exterior wall lights

## Warnings & Cautions

- To avoid electric shock, serious injury or property damage, isolate power before installing, removing or servicing the product.
- It is recommended that this product is installed by an electrician or a competent person with sufficient experience to install this product.
- To be installed in accordance with the local current wiring regulations and standards.

Ra

84

83

This luminaire is suitable for indoor and outdoor use.

Specifications Colour temp: 3000K



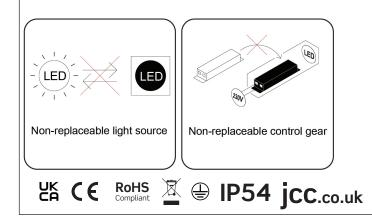
- Any broken or damaged parts should be replaced as soon as possible. JCC will not accept responsibility for claims arising from sub-standard installations; which will void the warranty.
- These products are designed for connection to a 100-277V~ 50/60Hz supply.
- It may be necessary to upgrade your MCBs to allow for increased inrush current.

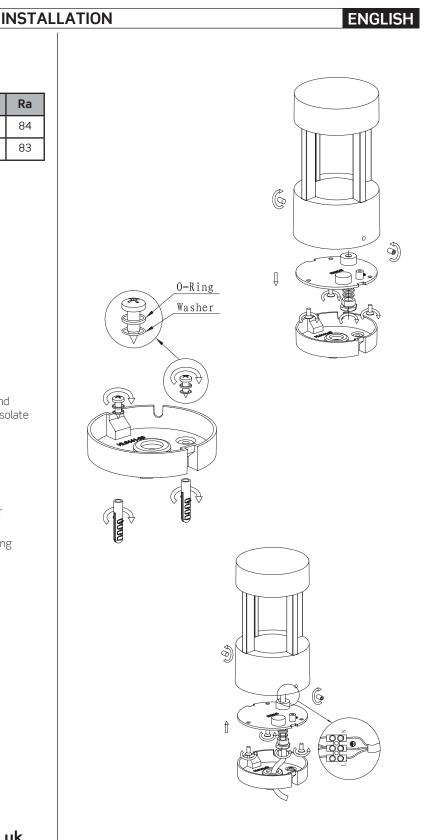
Product code Wattage Lumens LpcW JC17019 8.7W 509 59 JC17046 16.4W 530 32 Available finishes: Anthracite only 100-277V~ 50/60Hz / Class I 🕀 Figure 1. Mains input Live = Brown  $\overline{\mathbb{O}}$ Live = Brown Yellow/green 🕘 🖂 □ 🕒 Yellow/green Neutral = Blue  $| \oplus \oplus |$ ☐ Neutral = Blue

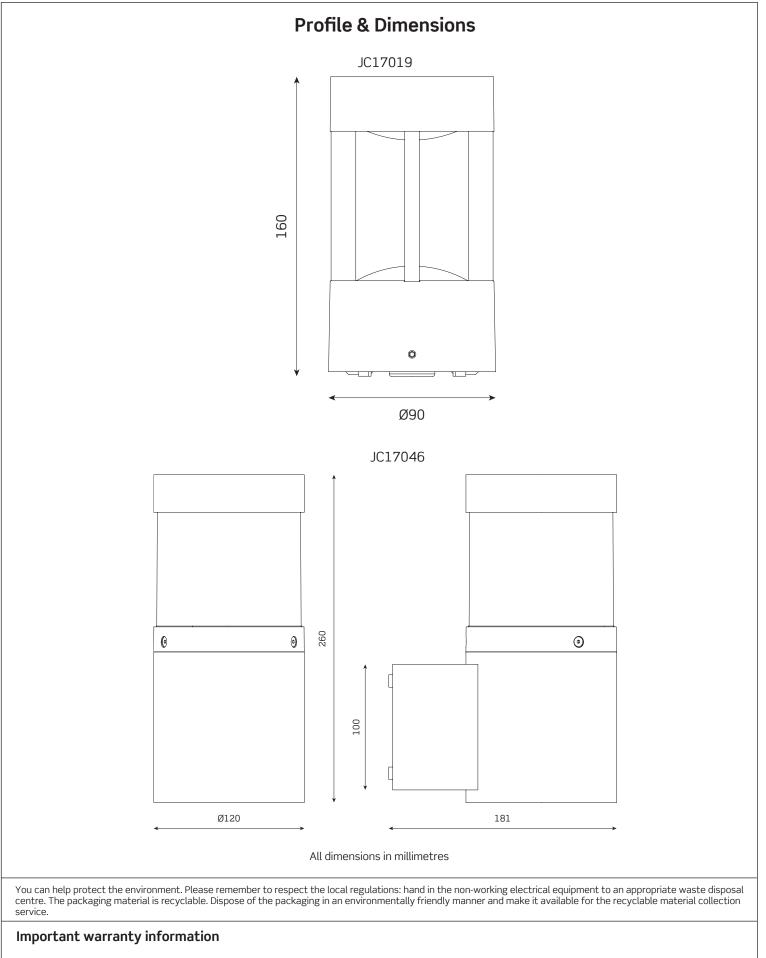
Read instructions and check that you have all of the tools and accessories required to complete the installation correctly. Isolate power supply before starting the installation.

## Installation procedure

- 1. Remove body from base/back plate and use as a template for fixing ensuring correct orientation
- 2. Feed cable through grommet, ensuring water tight prior to fixing in desired location.
- 3. Terminate electrical connections as shown in Fig 1.
- 4. Refit body and secure with fixings.
- 5. Turn on supply and test for operation







This product is supported by a 2-year standard warranty which will extend to 3 years if registered within the first year of purchase. Please register at jcc.co.uk/warranty - Terms and conditions apply.

The installer will be asked to provide the following information, which is detailed on a label attached to the luminaire's chassis: Product Code/Date Code.

BS EN ISO9001 - 2015 - Registered Firm Certificate No. GB 1552

JCC Lighting Products Ltd. Lux Park, Chichester Business Park, City Fields Way, Tangmere, Chichester, West Sussex, PO20 2FT Technical Support: +44(0)1243 838986 Customer Services: +44(0)1243 838999